# **Mounting Pads** • with fastening holes

22590.0868



## **Product Description**

Mounting pads can be used as foot or thrust pad. Not parallel bearing surfaces up to  $15^{\circ}$  degrees can be compensated.

Including two fastening holes in pad.

#### Material

#### Ball element with bolt

• Stainless steel 1.4305

#### Lock nut

• Stainless Steel A2, ISO 4032

### Pad

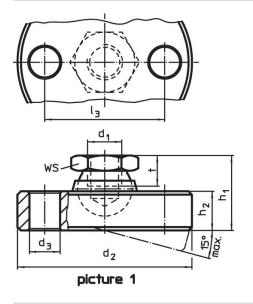
· Stainless steel 1.4305

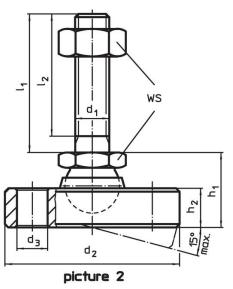
#### More information

#### **Notes**

For the versions  $d_1$  = M10 and M12 the lock nut conforms to DIN 934.

### **Drawing**





### Order information

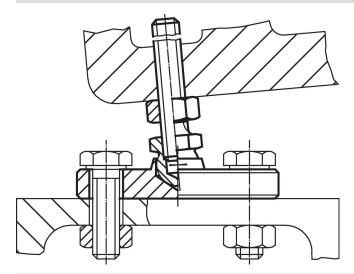
Dimensions								ws	Load capacity	I	Art. No.
d₁	I <sub>1</sub>	<b>d<sub>2</sub></b> -0.5	d <sub>3</sub>	l <sub>2</sub>	l <sub>3</sub>	h <sub>1</sub> ~	h <sub>2</sub>		for static load max.	_	
[mm]								[mm]	[kN]	[g]	
pad and ball element with bolt from stainless steel – picture 2											
M16	100	70	9	94	54	32	13.5	24	36	617	22590.0868

Erwin Halder KG

www.halder.com Page 1 of 2

Published on: 10.8.2024

### **Application example**



### Compliance

### **RoHS** compliant

Compliant according to Directive 2011/65/EU and Directive 2015/863.

### Does not contain SVHC substances

No SVHC substances with more than 0.1% w/w contained - SVHC list [REACH] as of 27.06.2024.

Erwin Halder KG

#### Does not contain Proposition 65 substances

No Proposition 65 substances included. https://www.P65Warnings.ca.gov/

### **Free from Conflict Minerals**

This product does not contain any substances designated as "conflict minerals" such as tantalum, tin, gold or tungsten from the Democratic Republic of Congo or adjacent countries.



Page 2 of 2 Published on: 10.8.2024

www.halder.com